DNA-120 330W | 325W | 320W



Maximize Energy Production

High-efficiency, Half-cut cell panel



Advanced technology boosts power generation



Designed & engineered for extreme weather 5400 Pa snow load 5400 Pa (210 mph) wind load



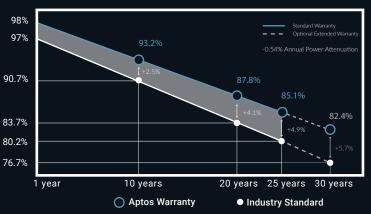
All-black design for pristine aesthetics



25 year extended product warranty* 30 year extended peak power warranty*

Our DNA Half-cut Cell Series impressively combines advanced technologies to maximize performance. Our patented DNA, Dual Nano Absorber, technology allows for panel operate at high efficiencies with excellent performance in high temperature environments.

Linear Performance Warranty



Factory Certifications







Product Certifications









DNA-120

HIGH EFFICIENCY, HALF-CUT CELL PANEL



ELECTRICAL SPECIFICATIONS (+3%/-0%)

	DNA-120-MF23-320W	DNA-120-MF23-325W	DNA-120-MF23-330W
STCrated output $P_{mpp}(W)$	320	325	330
Module Efficiency	18.96%	19.25%	19.54%
Open Circuit Voltage V _{voc} (V)	39.92	40.10	40.27
Short Circuit Current Isc (A)	10.35	10.43	10.51
Rated Voltage $V_{mmp}(V)$	32.51	32.71	32.91
Rated Current Immp (A)	9.84	9.93	10.02

Standard Test Conditions for front-face of panel: 1000 W/m², 25 °C, measurement uncertainty ≤3%

TEMPERATURE COEFFICIENTS

Temperature Coefficients P _{mpp}	-0.40%/°C
Temperature Coefficients Isc	+0.046%/°C
Temperature Coefficients V₀c	-0.306%/°C
Normal Operating Cell Temperature (NOCT)	45°C

TEST OPERATING CONDITIONS

Maximum Series Fuse 20A

Maximum System Voltage 1,500 VDC (UL&IEC)

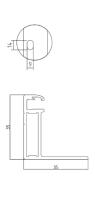
Maximum Load Capacity (Per Front Load: 5400 PA Snow load / 113 PSF / 2052 lbs. Rated Load UL1703) Rear Load: 5400 PA Wind load / 113 PSF / 210 MPH Rated Load

Fire Performance Class Class C/Type 1

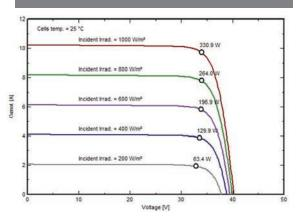
MODULE DIMENSIONS







I-V CURVE



MECHANICAL PROPERTIES

Cell Type	Monocrystalline
Glass	Low Iron, Tempered
Frame	Anodized Aluminum Alloy
Junction Box	IP67
Dimension	1684 x 1002 x 35mm
Output Cable	4mm² (EU)12AWG, 39.37in(1000mm)
Weight	41.9lbs.(19kg)

PACKAGING CONFIGURATION

Number of Modules per Pallet	
Number of Pallets per 40ft Container	HQ 26
Pallet Dimensions (mm)	1720X 1140 X 1140
Pallet weight (kg)	620

PRODUCT CERTIFICATIONS



Cable Length



Container weight (kg)

3140 De La Cruz Blvd., Ste. 200 Santa Clara, CA 95054 www.aptossolar.com | info@aptossolar.com

1200mm

16120

DNA-120-MF23-XXXW