

# DN 4 TM 108-Monofacial

Solar for Innovators

## DNA-108-MF10-400W

## Residential | Commercial

Our DNA Split Cell Series uses advanced selective emitter PERC technology with thin film layers to improve heat tolerance, maximize energy harvest, minimize resistive loss, and use 5% more of the available active area for optimal power performance.

## **Linear Performance Warranty**



## 400W | 405W | 410W





## **Key Features**



#### Advanced Technology

Patented DNA<sup>™</sup> technology boosts power performance & module efficiency.



#### **Aesthetics**

All black design with advanced split cell technology features 10 ultra-thin busbars that allow for less resistance and greater energy harvest.



#### Miami-Dade Approved

Miami-Dade County wind load certified to withstand up to 5400 Pa.



#### **Awards**

Winners of the Leadership in Solar Energy award for three consecutive years and listed as one of the Top Solar Products from 2021-2022.

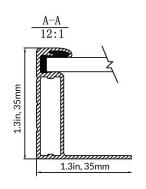


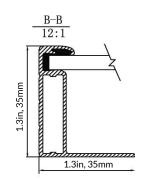
#### Bankable Investment

Comprehensive warranty that covers both 30-year product and 30-year power performance.









Electrical Specifications	DNA-108-MF10-400W	DNA-108-MF10-405W	DNA-108-MF10-410W
STC Rated Output $P_{mpp}$ (W)	400W	405W	410W
Module Efficiency	20.47%	20.74%	21.00%
Open Circuit Voltage V <sub>VOC</sub> (V)	37.04	37.23	37.32
Short Circuit Current $I_{SC}$ (A)	13.79	13.87	13.95
Rated Voltage V <sub>mmp</sub> (V)	31.01	31.21	31.45
Rated Current I <sub>max</sub> (A)	12.90	12.98	13.04
Standard Test Conditions for front-face of panel: 1000 V	V/m², 25°C, measurement und	certainty <3%	

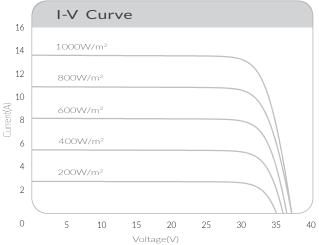
1.3in,35mm

Temperature Coefficients		
Temperature Coefficients P <sub>mmp</sub>	-0.35%/°C	
Temperature Coefficients I <sub>sc</sub>	+0.054%/°C	
Temperature Coefficients V <sub>oc</sub>	-0.27%/°C	
Nominal Operating Cell Temperature (NOCT)	45°C	

Test Operating Conditions	
Maximum Series Fuse	25A
Maximum System Voltage	1,500 VDC (UL&IEC)
Maximum Load Capacity (Per UL 1703)	5400 PA Snow Load / 5400 Pa Wind Load
Fire Performance Class	Class C/Type 1

Packaging Configuration		
Number of Modules per Pallet	31	
Number of Pallets per 40ft. Container	26	
Pallet Dimensions	68.97 X 44.48 X 49.76 in, 1752 X 1130 X 1264 mm	
Pallet Weight (lbs)	1503.5	
Modules per 40ft. Container	806	

Mechanic	cal Properties
Cell Type	SE-PERC
Glass	3.2mm, anti-reflection coating, high transmission, low iron, tempered glass
Frame	Anodized Aluminum Alloy
Junction Box	IP68
Dimensions	67.7 X 44.6 X1.3 in, 1722 X 1134 X35 mm
Weight	48.5lbs. (21.5kg)
Output Cable	4mm2 (EU)12AWG,39.37in.(1200mm)
Cable Length	47.2 in
Encapsulant	POE
Connector Typ	e Staubli EVO2





Ref\_03.13.24